WICKHAM MARKET PARISH PLAN

PRELIMINARY FINDINGS

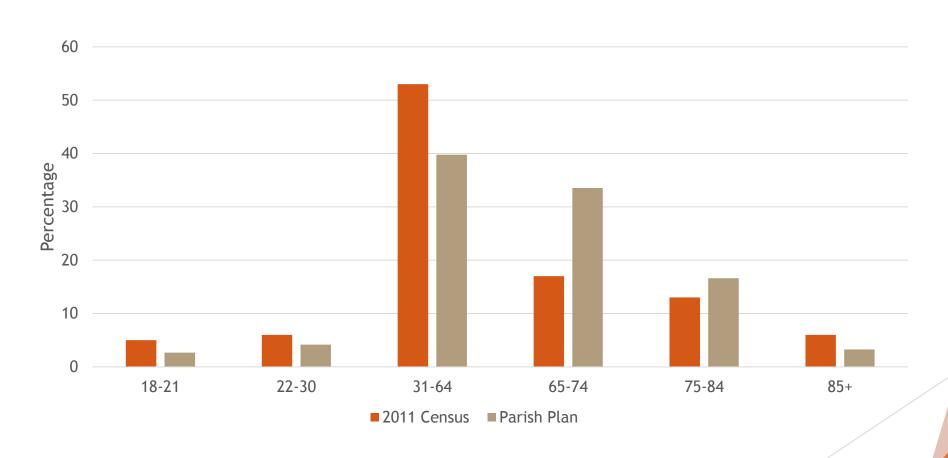
OUTLINE NUMBERS

- ▶ 1000 Questionnaires distributed to households
- ▶ 236 Questionnaires completed
- ▶ 429 people living in the households who completed questionnaires
- ▶ 368 individuals completed the questionnaires
- ▶ 89 Youth Questionnaires completed

2011 Census

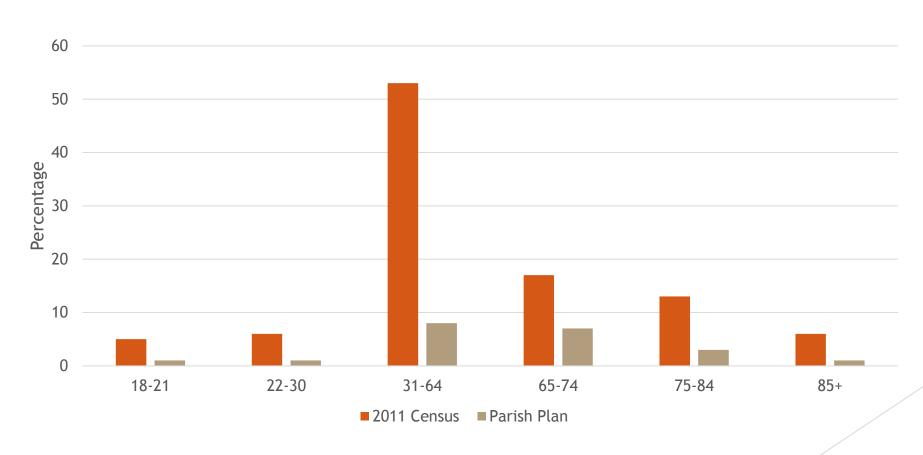
- ▶ 2156 Residents of Wickham Market
- ▶ 959 households

2011 CENSUS & PARISH PLAN DATA



This slide shows the age range of personnel completing the PP Questionnaire

2011 CENSUS & PARISH PLAN DATA



This shows the number of personnel responding compared to the Census data

WHICH OF THE FOLLOWING BEST DESCRIBES YOU SITUATION?

Answered by 331 people

- ► Retired 209 63.14%
- Employed full-time 58 17.52%
- Employed part-time 39 11.78%
- ► Self-employed 26 7.85%
- Doing voluntary work 41 12.39%

IF YOU ARE SEEKING EMPLOYMENT, ARE THERE ANY BARRIERS?

Answered by 29 People

- Personal disability 4 13.79%
- Inconvenient bus times/Lack of buses 9 31.03%
- ► There aren't any barriers 12 41.38%
- ▶ I haven't the right type of qualifications/training 1 3.45%

IS THERE A NEED FOR ANY MORE GROUPS/ACTIVITIES?

► Adult education evening classes - 178 - 83.96%

WHAT COULD BE DONE TO HELP PROTECT THE ENVIRONMENT?

Answered by 331 People

- ► Improve public transport 221 66.77%
- Reduce traffic/speeding 219 66.16%
- Promote recycling 166 50.15%
- Provide more employment locally 133 40.18%

DO THE FOLLOWING CAUSE YOU A PROBLEM IN WICKHAM MARKET?

Answered by 254 People

- ► Traffic noise/speeding 164 64.57%
- Cars on the pavement 123 48.43%
- Dog Fouling 112 44.09%

WHAT DO YOU THINK COULD BE DONE TO IMPROVE THE COUNTRYSIDE?

Answered by 298 People

ARE THERE ANY DERELICT, UNSIGHTLY OR UNDER-USED AREAS OF LAND THAT COULD BE?

The George

The old Coop

ARE TRAFFIC PROBLEMS IN WICKHAM MARKET RELATED TO ANY OF THE FOLLOWING?

- ► Traffic speed 138 43.67%
- Narrow/Poor condition pavements (please specify) 126 39.87%
- ▶ Volume of traffic 89 28.16%
- ► Lack of parking 87 27.53%
- ► Congestion at 84 26.58%
- ► Road danger spots (please specify) 88 27.85%

COULD WICKHAM MARKET BENEFIT FROM ANY OF THE FOLLOWING?

Answered by 307 People

- ► Priority system at narrow section 174 56.68%
- ► Flashing 30mph signs 146 47.56%
- ▶ Weight Limit on traffic passing through village 133 43.32%





WHICH IS YOU MAJOR MEANS OF TRANSPORT?

Answered by 334 People

- ► Car 289 86.53%
- ► Walk 122 36.53%
- ▶ Public Bus Service 81 24.25%

WOULD YOU LIKE TO SEE AN IMPROVEMENT IN THE BUS SERVICE?

Answered by 310 People

- ► Timetable 151 48.71%
- ▶ I don't use the bus service 114 36.77%
- Reliability 95 30.65%
- ► Link in with Community Bus and Train times 88 28.39%

WHERE IS YOUR DOCTOR'S SURGURY/HEALTH CENTRE

- Answered by 334 people, 308 of which (92.22%) answered "Wickham Market/Rendlesham"
- ➤ Yes 270 89.4%

DO YOU FIND IT DIFFICULT TO TRAVEL TO MEDICAL SERVICES

Answered by 50 People

- Yes Hospital 32 64%
- Yes Optician 13 26%
- Yes Dentist 13 26%

HOW DO YOU RATE THE MEDICAL SERVICES IN WICKHAM MARKET?

Answered by 302 People

The % shows those that rate the service Excellent or Good

Doctor 86%

District Nurse 94%

Chiropody/Podiatrist 90%

Pharmacy 94%

Dentist 90%

Veterinary services 96%

HOW IMPORTANT IS RESIDENTIAL CARE IN WICKHAM MARKET

Answered by 314 People

- ► Very Important 165 52.55%
- ► Important 89 28.34%
- ► Slightly Important 29 9.24%
- ► Totally Unimportant 31 9.87%

CAN YOU HELP WITH VOLUNTARY GROUPS?

Answered by 82 People

Meals on Wheels - 3 - 3.66%

Citizens' Advice Bureau - 8 - 9.76%

Helping in Wickham Market Primary School - 27 - 32.93%

Good Neighbours Scheme - 29 - 35.37%

Charity shop - 14 - 17.07%

Local parish groups - 5 - 6.1%

Library - 26 - 31.71%

Dial a Ride - 4 - 4.88%

Parish Council - 5 - 6.1%

Village Hall Management Committee - 6 - 7.32%

Community Care - 7 - 8.54%

DO YOU HAVE BROARDBAND?

Answered by 325 People

Yes - 286 - 88%

ARE YOU HAPPY WITH YOUR SPEED?

Answered by 281 People

Yes - 204 - 72.6%

DO YOU HAVE A MOBILE PHONE

Answered by 322 People

Yes - 306 - 95.03%

ARE YOU HAPPY WITH YOUR SIGNAL

No (Please state your provider below) - 154 - 49.52%

Vodafone - 19%, 02 - 21%, EE - 23%, Orange - 10%

Are you in Need of Alternative Accommodation in the next 10 Years?

Answered by 328 People

- ► Yes 36 10.98%
- ▶ Don't Know 101 30.79%

► We could have 137 Wickham Market Residents needing homes in the next 10 years!

If you need Accommodation when do you need it?

Answered by 47 People

- ▶ In the next 3 years 15 31.91%
- ▶ In 4 10 years time 28 59.57%

Clearly there is a need for More Housing in Wickham Market

What type of Housing will you be needing?

Answered by 67 People

- ► Bungalow 36 53.73%
- ► Sheltered housing 26 38.81%
- ► Flat 9 13.43%
- ► Residential care 6 8.96%

If New Housing were to be Built who should it cater for?

Answered by 330 People


- ► Low Cost Affordable Housing 195 59.09%
- ► Homes for people with a local connection 189 57.27%
- ► Small family homes 2 to 3 bedrooms 162 49.09%
- ► Homes for the elderly 145 43.94%
- ► Homes for couples 1 to 2 bedrooms 131 39.7%
- ▶ No new housing in Wickham Market 53 16.06%

What Type would be Acceptable in Wickham Market

Answered by 327 People

- ► Conversion of redundant buildings 211 64.53%
- ► Small scale housing development 180 55.05%
- ► Single homes in controlled locations 104 31.8%
- ► Infill only 77 23.55%
- ▶ No new housing in Wickham Market 47 14.37%
- Outside the development boundary, but adjoining 39 -11.93%
- ► Large scale (35+ within development boundary) 14 4.28%

QUESTIONS?



Artwork by Keely Hanson